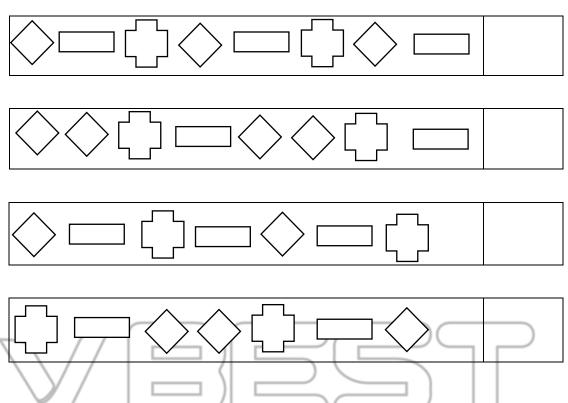
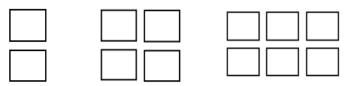
Chapter 7: Patterns

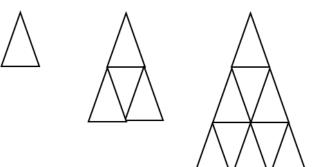
i. Spot the patterns and then draw the next pattern.



ii. Growing Patterns

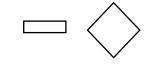
Draw the picture that comes next in each growing pattern.





iii. Make a repeating pattern

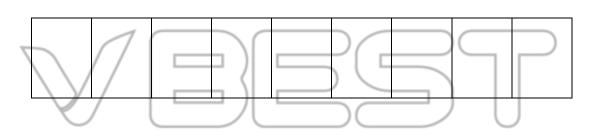
1. Use the shapes to complete the AB pattern.






2. Use the shapes to make an AAB pattern.



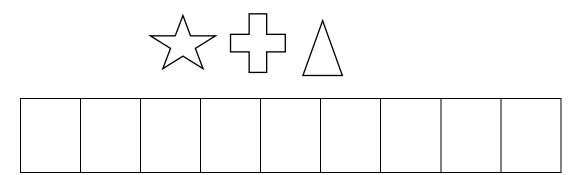


3. Use the shapes to make an ABB pattern.

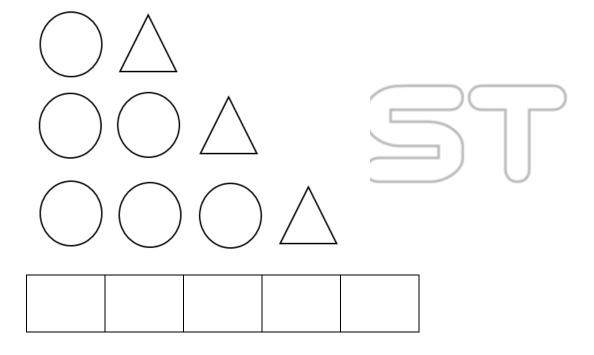




4. Use the shapes to make an ABC pattern.



- iv. Find the next row in a growing pattern.
 - 1. What row comes next in the pattern?



2. What row comes next in the pattern?

